Colorado Actuarial Risk Assessment
Scale (CARAS 2008)
Parole Guidelines
C.R.S. 17-22.5-404.5(b)(d)(e)(f)



Presentation to the

Colorado Commission on Criminal and Juvenile Justice

February 13, 2009

Kim English (DCJ), Linda Harrison (DCJ), Marshall Costantino (Analysis, Research & Design, Inc.)

OUTLINE for today

- Statutory mandate
- Current legislation
- New Risk Scale: CARAS 2008
- Use in Release Decision Making
- Risk is not the only consideration
 - Structured decision making
- Use in Revocation Hearings
- Next Steps

C.R.S. 17-22.5-404.5(b) Objective Parole Criteria

 "In addition to [2 pages of considerations] the division of criminal justice...shall develop objective parole criteria which shall also be used by the state board of parole in evaluating inmates for parole.... "...objective parole criteria" means the criteria which statistically have been shown to be good predictors of risk to society of release on parole."

BACKGROUND

- Colorado Actuarial Risk Assessment Scale (CARAS)—Version 5
- DCJ started this work in 1985
- Replicated in many states
- Developed in house or via contract with Marshall Costantino, Analysis, Research & Design, Inc. (Versions 3 and 5)



Here's how it's done

Identify the sample of individuals released from prison in the recent past

(2002 releases)

Collect information about EACH individual that might predict failure on parole

(175 factors)

Check the CBI database for new arrests and the Judicial database for new felony filings (RECIDIVISM outcome)

Eliminate the factors that **OVERLAP** - DON'T PREDICT - TOO MUCH MISSING DATA **Analyze predictive power in** each of the 175 potential factors to predict success/failure outcomes

Divide the group into
OUTCOME GROUPS:
successes and failures (and
technical violators)

Identify the 5-10 strongest predictors

Compute statistically-determined weights

Validate
weights on an
independent
sample

Innovations in CARAS 2008

- Used data/predictors in DOC's MIS database
 - Allowed larger sample (5,380)
- The instrument populates automatically when a case manager enters the DOC number on the RISK menu! (thank you Rick Vyncke!)
 - Allows <u>much</u> more complex scoring scheme (statistical constant = -88)
 - Reduces error
 - Reduces staff time

CARAS 2008

- Has 9 items
- Final risk scores range from 4-79
- Has 5 risk categories:
 - Very low
 - Low
 - Medium
 - High
 - Very High

2008 CARAS

2008 Colorado Actuarial Risk Assessment Scale (CARAS) 9-Item Instrument

The 2008 CARAS predicts the following events for those released from prison:

- rearrest for any crime,
- rearrest for a violent crime, and
- new court filing.

** CONSTANT -88 **

4. ARRESTED UNDER AGE 16

16, according to LSI instrument.

Offender was arrested for criminal activity before age

NUMBER OF CURRENT CONVICTION CHARGES The total number of criminal conviction charges associated with the current incarceration.

	Points
1	12
2	21
3 to 4	23
Missing & 5 or More	33
2. NUMBER OF COPD VIOLATION CONVICTIONS	
The total number of COPD infractions offender has	
been convicted of (this incarceration as well as prior incarcerations).	
Missing (Means 0)	6
1 to 3	8
4 to 9	9
10 or More	12
3. LSI TOTAL Score	
The total of the 54 Level of Supervision Inventory (LSI)	
items	
20 or Lower	6
21 to 29	10
Missing & 30 to 38	12
39 or More	15

These are the BEST 9 predictors out of 175 offender/case characteristics that were analyzed

11

17

Missing & 0 (No)

1 (Yes)



#1. NUMBER OF CURRENT CONVICTION CHARGES

The total number of criminal conviction charges associated with the current incarceration

	<u>Points</u>
1	12
2	21
3 to 4	23
Missing and 5 or more	33



#2. NUMBER OF COPD VIOLATION CONVICTIONS

The total number of COPD infractions offender has been convicted of (this incarceration as well as prior incarcerations).

	<u>Points</u>
Missing (0)	6
1 to 3	8
4 to 9	9
10 or more	12



#3. LSI TOTAL SCORE

The total of the 54-item Level of Supervision Inventory (LSI).

	<u>Points</u>
20 or Lower	6
21-29	10
Missing and 30-38	12
39 or More	15



#4. ARRESTED UNDER AGE 16

Offender was arrested for criminal activity before age 16, according to LSI instrument.

	<u>Points</u>
Missing and No	11
Yes	17



#5. AGE AT RELEASE

Age offender attains when released this time on parole.

	<u>Points</u>
47 or Older	9
40 to 46	18
Missing and 39 or Younger	23



#6. ASSESSED CUSTODY LEVEL

Offender is assessed at minimum or minimum restrictive custody level housing at time of release

Points

1 (Yes) 5

Missing and 0 (No) 8



#7. PRIOR PAROLE RETURN ON NEWCRIME--EVER

Offender has been returned to prison from a prior parole as a result of a new crime. Does not include returns for technical violations. Includes all prior incarcerations at DOC.

Points

Missing and 0 (No) 4 1 (Yes) 6



#8. INCARCERATION NUMBER

The number of prison incarcerations the offender has experienced that resulted from a new court commitment. This does not include returns to prison for parole violations.

Points

Missing and 1 23

2 30

3 or More 35



#9. SUBSTANCE ABUSE NEED LEVEL

The DOC case management level of need for substance abuse treatment determined during the <u>initial</u> needs assessment.

Points

Missing and 1 or 2 13

3 or More 18

The crime the offender did time for was not a predictor (neither was felony class)

Conviction placed into these categories for analysis

- Violent
- Drug
- Escape
- Property
- Other nonviolent

Statistically insignificant to predict risk to public safety

2008 CARAS

DIVISION OF CRIMINAL JUSTICE 2008 COLORADO ACTUARIAL RISK ASSESSMENT SCALE (CARAS)

Pursuant to C.R.S. 17-22.5-404(6)

VERY LOW

CARAS Version 5 Revised Nov-2008

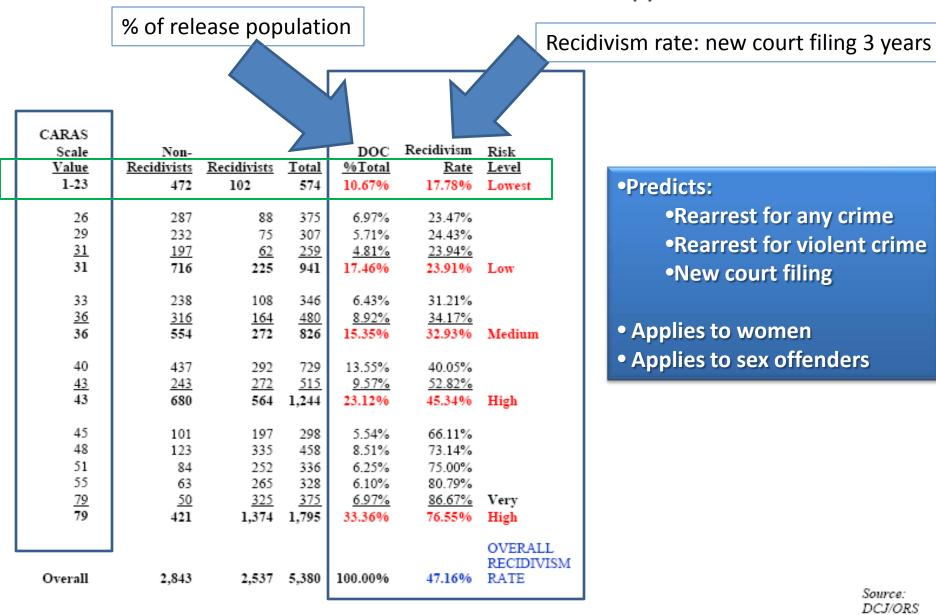
Offender 128244 DELGADOENRIQUEZ, LUCINDA Case Manager Form Date Facility DEAL, BETTY 01/08/2009 HPCF 1. NUMBER OF CURRENT CONVICTION CHARGES The total number of criminal conviction charges associated with the current 2 incarceration. 2: NUMBER OF COPD VIOLATION CONVICTIONS The total number of COPD infractions offender has been convicted of (this incarceration 0 (None) as well as prior incarcerations) 3. LSI TOTAL SCORE The total of the 54 Level Supervision Inventory (LSI) items. 21 to 29 4. ARRESTED UNDER AGE 16 Offender was arrested for criminal activity before age 16, according to LSI instrument. NO (or Missing) 5. CURRENT AGE Age of Offender when this assessment was run. 40 to 46 6. ASSESSED AT MINIMUM CUSTODY LEVEL Offender is assessed to require greater than minimum or minimum restrictive custody YES level supervision. PRIOR PAROLE RETURN ON NEW CRIME Offender has been returned to prison from a prior parole as a result of a new crime. NO (or Missing) Does not include returns for technical violations. 8. INCARCERATION # The number of prison incarcerations resulting from a new court commitment offender 1 (or Missing) has experienced. This does not include returns to prison for parole violations. 9. SUBSTANCE ABUSE NEED LEVEL The DOC case management level of need for substance abuse treatment determined 3 or More during the initial needs assessment. Validated for use with all Colorado DOC inmate and release populations. 28 LOW RISK (Recidivism Odds: 1 in 4)

24 ----- 31 32 -- 36 37 ----- 43

116 points
- 88 (statistical constant)

2008 Colorado Actuarial Risk Assessment Scale

Pursuant to C.R.S. 17-22.5-405(6)



•Predicts:

- Rearrest for any crime
- Rearrest for violent crime
- New court filing
- Applies to women
- Applies to sex offenders

Source: DCJ/ORS Jan 2009

CARAS predicts sex offenders too

Development Sample AND Sex Offenders Combined

Sex offenders defined by CONVICTION crime (n=470)

Final	Final					DOC	
Scale	Scale	Risk	Non-			% of	Recidivism
<u>Value</u>	<u>Value</u>	<u>Level</u>	<u>Recidivists</u>	Recidivists	<u>Total</u>	<u>Total</u>	<u>Rate</u>
1	23	Very Low	610	127	737	12.60%	17.23%
24	31	Low	821	245	1,066	18.22%	22.98%
32	36	Medium	604	290	894	15.28%	32.44%
37	43	High	710	595	1,305	22.31%	45.59%
44	<u>79</u>	Very High	<u>441</u>	<u>1,407</u>	1,848	<u>31.59%</u>	<u>76.14%</u>
All	All	All	3,186	2,664	5,850	100.00%	45.54%

New court filing rate for sex offenders was 27% in 3 years versus 47% for everyone else. It's 45.54% combined.

More info on CARAS risk groups

Lower risk

- Half were convicted of Felony class 1 and 2
- Slightly more likely to be composed of Felony class 6
- Those with HIGH medical needs were 2x as likely to fall into low risk groups
- Many had HIGH vocational needs and poor family support on the LSI
- Many had substance abuse problems

More info on CARAS risk groups

Higher risk

- More likely to have anger problems
- More likely to be serving a sentence for multiple drug counts
- Those with multiple violent conviction crimes are
 2x as likely to fall into the VERY HIGH RISK group
- Multiple escapes: VERY HIGH RISK group
- Bad attitude (LSI): VERY HIGH RISK group
- Medium/Close custody: VERY HIGH RISK group

- Parole Hearing
- Community Corrections Placement
- Community Corrections Boards
- Community Corrections Programs
- Parole Revocation
- Revocation Hearing

 Nature of the current crime Did not predict in CARAS analysis

Institutional conduct

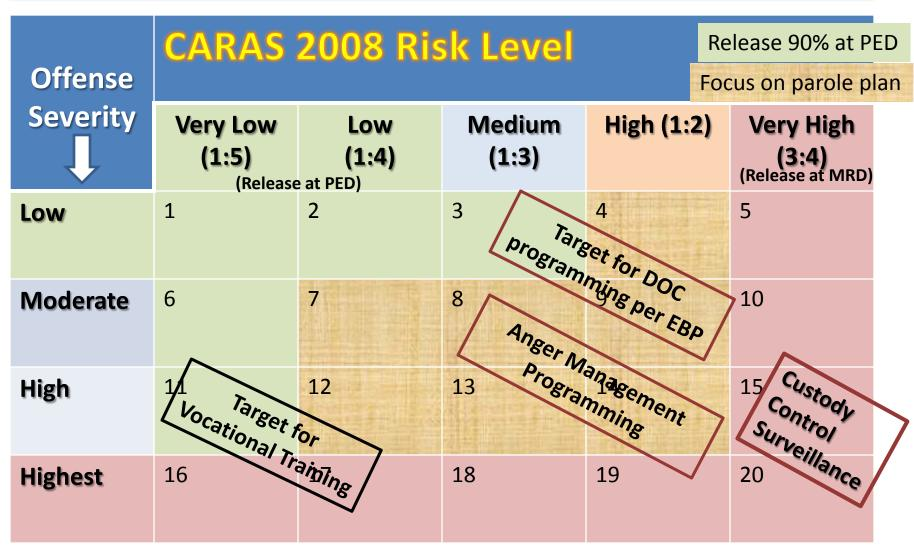
Included in CARAS 2008

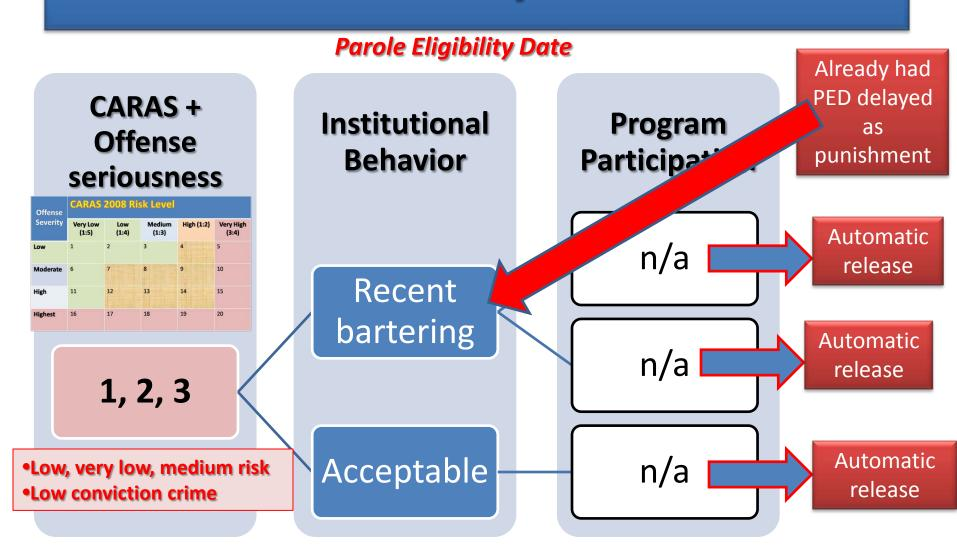
Program participation

Data unavailable for CARAS analysis

Parole Board Must Decide:

- •Whether to include these in the release decision
- •If so, How to include these in the release decision
- •Are there <u>exceptional</u> circumstances when consideration of these would be waived without compromising public safety?





Mandatory Release Date



Offense	CARAS 2008 RISK LEVEL						
Severity	Very Low (1:5)	Low (1:4)	Medium (1:3)	High (1:2)	Very High (3:4)		
Low	1	2	3	4	5		
Moderate	6	7	8	9	10		
High	11	12	13	14	15		
Highest	16	17	18	19	20		

5,10,15,20

(Very High Risk)



Recent Bartering

Acceptable

Program Participation

Good

Community Corrections

Bad

Community Corrections

Good

Intensive Supervision Parole

ACTUAL EXAMPLE

PAROLE DECISION MAKING GUIDELINES

	Name								
	Parole No.	SII	No	No Institution No					
	Date of Interview		Institution						
	Interview TypeM	inimum	Review	Reparole F	Review _	Parole Applicati			
V	iolence Indicat	or							
	1. Instant Offense Violent +3 Non-Violent +1 (1) Murder, Voluntary Manulaughte Prisoner, Kidnapping, Extorion Ac-	companied by Ti	neats of Violence, a						
R	Risk Assessment								
	2. Level of Service Invento	ry - Revised	Se	x Offender Risk As	sessment (S	static 99)			
	Raw Score:			Raw Score:	_				
	High Risk Medium Risk Low Risk	+3 +2 +1		High Risk Medium Risk Low Risk	+3 +2 +1				
	(All offenders considered for parole sex offense shall be assessed using t used for all sex offenders.								
P	rogramming								
	3. Institutional Programm	ing							
	Unacceptable Program Reasonable Efforts (2) Currently Involved Completion of Requin)	+3 +2 +1 +0						
	(2) No access or on waiting list.(3) Includes offenders who are currently involved and will complete prior to release								

4. CCC failure - Return to institution as a result of inappropriate behavior occurring while in prerelease status; and/or 5. Pattern of institutional misconducts - Three or more class II, two class II and one class I, or two or more class I misconducts. No occurrence within one year of the parole interview date or since date of last review. Cumulative Score___ Likely to parole 2-6 Unlikely to parole 7 or more

+5

Institutional Behavior

Any of the following acts which occurred: while incarcerated on the instant offense; and, within one year of the parole interview date or since the date of last review.

I. Crimes Code Violation- Criminal charges pending in which probable cause has been established or a conviction has occurred from an offense that was committed

while serving sentence currently under consideration for parole; and/or

2. Drug/alcohol offense - Determined to be in possession of any controlled substance

 Assaultive behavior - Verbal or physical aggression which is documented by the Department of Corrections or the Board of Probation and Parole; and/or

and/or positive test result of drugs or alcohol; and/or

- Parole Hearing
- Community Corrections Placement
- Community Corrections Boards
- Community Corrections Programs
- Parole Revocation
- Revocation Hearing

- Parole Revocation
- Revocation Hearing

30% of the Technical Violators were in the VERY HIGH risk group 76% incurred new felony filings (3:4 odds)

41% of Technical Violators were in the High and Medium risk groups 40% combined recidivism rate (1:2.5 odds)

29% of TVs were in Low and Very Low risk groups 21% combined recidivism rate (1:5 odds)

- Parole Revocation
- Revocation Hearing

30% of the Technical Violators were in the **VERY HIGH** risk group 76% received new felony filings (3:4 odds)



41% of Technical Violators were in the High and Medium risk groups 40% combined recidivism rate (1:2.5 odds)



Hearing and Decision

29% of TVs were in Low and Very Low risk groups 21% combined recidivism rate (1:5 odds)



Next Steps

- DCJ to meeting with parole board members on February 28
 - Review CARAS 2008
 - Identify and weight (structure) other considerations in release decision
- DCJ to work with DOC's computer programmers to automate the "other considerations"
- DCJ to work with DOC and Parole Board to obtain data on
 - Decisions (release/defer/table/revoke)
 - Other considerations
 - LSI data
- DCJ to analyze this information quarterly and prepare joint legislative report with Parole Board every Nov. 1st (SB09-135)

Thank you