
# Colorado Division of Fire Prevention and Control Firefighter II JPR's (NFPA 1001, 2019 Edition)

Initial Certification JPR Requirement: 5 Required, 2 Random		* Prerequisite	Renewal JPR Requirement: 100% of All JPRs
6.1 General Requirements		Task	(including all subsections)
1A	5.1.2	Implement Incident Management System	Mandatory
6.2 Fire Ground Commun	nication	Task	
2A	5.2.1	Complete Basic Incident Report	Random
2B	5.2.2	Communicate Need for Team Assistance	Mandatory
6.3 Fire Ground Operations		Task	
3A	5.3.1	Extinguish Ignitable Liquid Fire	Random
3B	5.3.2	Coordinate an Interior Fire Attack	Mandatory
3C	5.3.3	Control Flammable Gas Cylinder Fire	Random
3D	5.3.4	Protect Evidence of Fire Cause and Origin	Random
6.4 Rescue Operations		Task	
4A*	5.4.1	Vehicle Extrication	Mandatory
4B	5.4.2	Assist Rescue Operation Team	Random
6.5 Prevention, Preparedness, & Maintenance		Task	
5A	5.5.1	Fire Safety Survey	Random
5B	5.5.2	Present Fire Safety Information	Random
5C	5.5.3	Prepare a Pre-Incident Survey	Random
5D	5.5.4	Maintain Power Equipment	Mandatory
5E	5.5.5	Perform an Annual Hose Test	Random



### FIRE FIGHTER II JPR: FFII-1A

STANI	DARD: 5.1.2			
NFPA	NFPA 1001, 2019 Edition		Task: Implement Incident Management System.	
General Skill Requirements				
COOT		coordinate an inci	Il demonstrate the ability to determine need for command, organize and dent management system until command is transferred, and function I role in an incident management system.	
		Safety: A safety violation	violation is grounds for automatic failure. All proctors present shall on.	review
EQUIP given.	PMENT REQ	UIRED: Portable r	adio communication and proper personal protective equipment for assign	nment
COND to:	OITIONS: Giv	ven a fire ground or	emergency scene scenario and a team, the candidate shall demonstrate th	e ability
No.			Task Steps	✓
1.	Implement	Incident Manageme	nt System.	
2.	Assume co	mmand.		
3.	Transfer co	mmand when appro	priate.	
4.	Brief new i	ncident commander		
Evaluat	Or (Print & Sign	)	Date:	



### FIRE FIGHTER II JPR: FFII-2A

STANI	STANDARD: 5.2.1  NFPA 1001, 2019 Edition  Communications		<b>Task:</b> Complete a basic incident report, given the report forms, guidelines, and information, so that all pertinent information is			
NFPA 1						
Commu			recorded, the information is accurate, and the report is complete.			
			Il demonstrate the ability to determine necessary codes, proof reports, epartment computers or other equipment necessary to complete reports.			
OUT	COME:	•	Safety: A safety violation is grounds for automatic failure. All proctors present shall review the safety violation.			
EQUIP	MENT REQ	UIRED: Incident R	decords Management system utilized by AHJ.			
COND	ITIONS: Giv	en a completed fire	scenario, the candidate shall demonstrate the ability to:			
No.			Task Steps	✓		
1.	Operate fire	e department compu	ters or hand write report.			
2.	Record all	pertinent information	n within the report.			
3.	Proof repor	t for accuracy.				
4.	Complete r	eport.				
Evaluato	Or (Print & Sign	)	Date:			




## FIRE FIGHTER II JPR: FFII-2B

STANDARD: 5.2.2  NFPA 1001, 2019 Edition  Communications		lition	Task: Communicate the need for team assistance, given fire department communications equipment, SOPs, and a team, so that the supervisor is consistently informed of team needs, departmental SOPs are followed, and the assignment is accomplished safely.	
The candidate sh equipment.  OUTCOME: Safety: A safety		equipment.	Il demonstrate the ability to operate fire department communications riolation is grounds for automatic failure. All proctors present shall violation.	
<b>EQUIP</b> portable		UIRED: Departme	ntal SOPs for radio communication, appropriate PPE for assignment, an	d
CONDI	ITIONS: Giv	en a simulated emer	gency scenario and a team, the candidate shall demonstrate the ability to	:
No.			Task Steps	✓
1.	Operate fire	e department commu	nications equipment.	
2.	Communica	ate the need for team	assistance.	
3.	Follow dep	artment SOPs (if ava	nilable).	
4.	Accomplish	assignment safely.		
Evaluato	or (Print & Sign)	)	Date:	



## FIRE FIGHTER II JPR: FFII-3A

STANDARD: 5.3.1			<b>Task:</b> Extinguish an ignitable liquid fire, operating as a member of a team, given an assignment, an attack line, PPE, a foam proportioning device, a	
NFPA 1001, 2019 Edition Fire Ground Operations			nozzle, foam concentrates, and a water supply, so that the correct type concentrate is selected for the given fuel and conditions, a properly proportioned foam stream is applied to the surface of the fuel to create maintain a foam blanket, fire is extinguished, re-ignition is prevented, protection is maintained with a foam stream, and the hazard is faced u retreat to safe haven is reached.	e of foam e and team
PERFORMANCE foam stream composition from spills as part		foam stream comp	Il demonstrate the ability to prepare a foam concentrate supply for use, as onents, master various foam application techniques, and approach and rof a coordinated team.	
001	COME:	Safety: A safety v the safety violation	violation is grounds for automatic failure. All proctors present shall on.	review
	PMENT REQUERTED		nal protective equipment w/ SCBA, foam proportioning nozzle, foam	
to:	ITIONS: Give	en a simulated fire so	cenario and working as part of a team, the candidate shall demonstrate th	e ability
No.			Task Steps	✓
1.	Select corre	ect type of foam con-	centrate for the given fuel and conditions.	
2.	Set up foam generating system.			
3.	Apply prop blanket.	erly proportioned fo	am stream to the surface of the fuel to create and maintain a foam	
4.	Extinguish	fire.		
5.	Prevent re-i	ignition of fire.		
6.	Maintain te	am protection with a	a foam stream.	
7.	Face hazard	d until retreat to safe	haven is reached.	
	O <b>r</b> (Print & Sign		Date:	



Evaluator (Print & Sign)

## FIRE FIGHTER II JPR: FFII-3B


Date:

	Candidate:			
STANI	DARD: 5.3.2		<b>Task:</b> Coordinate an interior attack line for a team's accomplishment assignment in a structure fire, given attack lines, personnel, PPE, and	tools, so
NFPA	NFPA 1001, 2019 Edition		that crew integrity is established; attack techniques are selected for the level of the fire (e.g., attic, grade level, upper levels, or basement); attack techniques are communicated to the attack teams; constant team coord maintained; fire growth and development is continuously evaluated; so	ack lination is earch,
Fire Ground Operations		tions	rescue, and ventilation requirements are communicated or managed; hazards are reported to the attack teams; and incident command is apprised of changin conditions.	
	DRMANCE COME:	levels of a fire, eva incorporate search	Il demonstrate the ability to assemble a team, choose attack techniques for aluate and forecast a fire's growth and development, select tools for force and rescue procedures and ventilation procedures in the completion of the letermine developing hazardous building or fire conditions.	ible entry
		Safety: A safety v the safety violation	riolation is grounds for automatic failure. All proctors present shall on.	review
<b>EQUIF</b> apparat		UIRED: Full person	nal protective equipment with SCBA (on air), attack line, hand tools, and	l fire
	ITIONS: Given		e fire scenario (following NFPA 1403) and a team, the candidate shall	
No.			Task Steps	✓
1.	Assemble t	eam.		
2.	Select appr	opriate tools for force	cible entry.	
3.	Ensure pro	per team entry opera	tions are conducted and team continuity is maintained.	
4.	Evaluates f	ire conditions upon	gaining access.	
5.	Requests co	oordinated ventilatio	n, or performs ventilation based on fire conditions when appropriate.	
6.	Use approp	oriate body posture for	or conditions.	
7.	Request/pe	rform search and res	cue based on conditions and given information.	
8.	Monitors /	Evaluates developing	g fire conditions.	
9.	Correctly e	vtinguich fire ucing	appropriate pattern based on fire conditions.	



## FIRE FIGHTER II JPR: FFII-3C

STAND	OARD: 5.3.3		<b>Task:</b> Control a flammable gas cylinder fire, operating as a member of a team, given an assignment, a cylinder outside of a structure, an attack line, PPE, and		
NFPA 1001, 2019 Edition Fire Ground Operations			tools, so that crew integrity is maintained, contents are identified, safe are identified prior to advancing, open valves are closed, flames are no extinguished unless the leaking gas is eliminated, the cylinder is coole cylinder integrity is evaluated, hazardous conditions are recognized ar upon, and the cylinder is faced during approach and retreat.	ot d,	
PERFORMANCE OUTCOME: techniques for wa control valves, an Safety: A safety		techniques for wat control valves, and	Il demonstrate the ability to execute effective advances and retreats, apply ter application, assess cylinder integrity and changing cylinder conditions of choose effective procedures when conditions change.  violation is grounds for automatic failure. All proctors present shall violation.		
EQUIP	MENT REQ	UIRED: Fire appara	atus, attack lines, PPE, tools, and flammable gas cylinder burn trainer/pro	pp.	
CONDI	I <b>TIONS:</b> Give	en a burn prop or sir	mulated cylinder fire and a team, the candidate shall demonstrate the abili	ity to:	
No.			Task Steps	✓	
1.	Identify safe	e havens prior to ad	vancing.		
2.	Recognize l	hazardous condition	s and act upon.		
3.	Identify cor	ntents.			
4.	Maintain cr	ew integrity.			
5.	Evaluate cy	linder integrity.			
6.	Close all va	lives that are open.			
7.	Ensure flan	nes are not extinguis	hed unless the leaking gas is eliminated.		
8	Cool cylind	er.			
9.	Face hazard	l until retreat to safe	haven is reached.		
Evaluato	Or (Print & Sign)	)	Date:		



### FIRE FIGHTER II JPR: FFII-3D

STANDARD: 5.3.4			Task: Protect evidence of fire cause and origin, given a flashlight and overhau	
PERFORMANCE possible causes, and OUTCOME:  Safety: A safety vi			tools, so that the evidence is noted and protected from further disturbative investigators can arrive on the scene.	
		possible causes, ar	Il demonstrate the ability to locate the fire's origin area, recognize and protect the evidence.  violation is grounds for automatic failure. All proctors present shall violation.	
EQUIP	MENT REQ	UIRED: Appropriat	e personal protective equipment, flashlight, and overhaul tools.	
CONDI	ITIONS: Give	en a simulated fire w	ith point of origin, the candidate shall demonstrate the ability to:	
No.			Task Steps	✓
1.	Locate fire'	's origin (i.e. burn pa	itterns, statements, etc.).	
2.	Recognize	possible causes.		
3.	Properly no	ote evidence (e.g., fu	el sources, location of fire, burn patterns, and color of flames).	
4.	Properly pr	otect evidence from	further disturbance.	
5.	Secure area	ı.		
6.	Turn scene	over to investigators	s.	
Evaluato	Or (Print & Sign)	)	Date:	



### FIRE FIGHTER II JPR: FFII-4A

STANI	STANDARD: 5.4.1			
NFPA 1001, 2019 Edition		lition	<b>Task:</b> Extricate a victim entrapped in a motor vehicle as part of a team, given stabilization and extrication tools, so that the vehicle is stabilized, the victim	
Rescue	Rescue Operations		disentangled without further injury, and hazards are managed.	
PERFORMANCE OUTCOME:		and rescue as desi	nall demonstrate the ability to operate hand and power tools used for forcible entry signed; use cribbing and shoring material; and choose and apply appropriate noving or removing vehicle roofs, doors, windshields, windows, steering wheels or e dashboard.	
		Safety: A safety review the safety	violation is grounds for automatic failure. All proctors present shall violation.	
EQUIP	PMENT REQ	UIRED: Full person	nal protective equipment, stabilization and extrication tools, and a vehicle	e.
COND:		en a vehicle extricat	ion scenario or a simulated scenario and a team, the candidate shall demo	onstrate
No.			Task Steps	✓
1.	Complete a	size up; identify an	d manage hazards.	
2.	Stabilize ve	ehicle.		
3.	Operate ha	nd and power tools u	used for forcible entry and rescue as designed.	
4.	* * * * *	opriate techniques f neel or column, and t	or moving and removing vehicle roof, doors, windshield, windows, the dashboard.	
5.	Disentangle	e victim without furt	her injury.	
Evaluate	or (Print & Sign	)	Date:	
Lianan	or (i iiii & Sigii	9	Dutc.	



### FIRE FIGHTER II JPR: FFII-4B

STANI	STANDARD: 5.4.2  NFPA 1001, 2019 Edition  Rescue Operations		<b>Task:</b> Assist rescue operation teams, given standard operating procedures, necessary rescue equipment, and an assignment, so that procedures are followed, rescue items are recognized and retrieved in the time as prescribed by	
NFPA				
Rescue			the AHJ, and the assignment is completed.	
	ORMANCE COME:		Il demonstrate the ability to identify and retrieve various types of rescue arriers, and assist rescue teams as a member of the team when assigned.	tools,
			violation is grounds for automatic failure. All proctors present shall violation.	
<b>EQUIF</b> equipm	-	UIRED: Personal p	rotective equipment, standard operating procedures (SOPs) and necessar	ry rescue
COND to:	ITIONS: Give	en a fire ground or e	emergency scene scenario and a team, the candidate shall demonstrate the	ability
No.			Task Steps	✓
1.	Safely follo	ow standard operatin	g procedure according to AHJ.	
2.	Establish p	ublic barrier and wo	rk area.	
3.	Recognize	and retrieve rescue t	cools in a timely manner.	
4.	Assist rescu	ue team with assigne	ed task.	
Evoluet	on (D : 4 8 C)	`	Date:	
Lvaiuat	Or (Print & Sign	1)	Date:	



### FIRE FIGHTER II JPR: FFII-5A

STANDARD: 5.5.1  NFPA 1001, 2019 Edition			<b>Task:</b> Perform a fire safety survey in a occupied structure, given survey forms and procedures, so that fire and life safety hazards are identified, recommendations for their correction are made to the	
		lition		
	Prevention, Preparedness, and Maintenance		occupant, and unresolved issues are referred to the proper authority.	
PERFORMANCE OUTCOME: pre-approved reco		pre-approved reco	Il demonstrate the ability to complete forms, recognize hazards, match find mmendations, and effectively communicate findings to occupant or refer violation is grounds for automatic failure. All proctors present shall violation.	
EQUIP	MENT REQ	UIRED: Appropriat	e survey forms, department SOPs or survey recommendations, paper, an	d pencil.
CONDI	ITIONS: Give	en an occupied struc	ture, the candidate shall demonstrate the ability to:	
No.			Task Steps	✓
1.	Properly in	troduces themselves	to occupant, and explains the purpose of the survey.	
2.	Check for c	common fire hazards	/General housekeeping.	
3.	Check Smo	ke and CO detector	operation.	
4.	Check for h	nazards around/near	heating system(s) (including fireplace).	
5.	Explain fin	dings to occupant.		
6.	Refer unres	solved issues to prop	er authority (if applicable).	
Evaluato	Or (Print & Sign	)	Date:	




### FIRE FIGHTER II JPR: FFII-5B

STANDARD: 5.5.2  NFPA 1001, 2019 Edition  Prevention, Preparedness, and Maintenance			<b>Task:</b> Present fire safety information to station visitors or small groups, given prepared materials, so that all information is presented, the information is accurate, and questions are answered or referred.	
The candidate shamaterials.  OUTCOME:  Safety: A safety		materials.	Il demonstrate the ability to document presentations and to use prepared violation is grounds for automatic failure. All proctors present shall violation.	
**Note:	Please review	v attached instruction	re safety materials, local procedure or lesson plans, station and/or audier in sheet.	ice.
No.			Task Steps	<b>√</b>
1.	Conduct a	fire station tour.	-	
			OR	
2.	Successfull	y present and accura	ately teach lesson based on age and learning needs.	
3.	Answer que	estions or refers que	stions to appropriate personnel.	
4.	Record all	information as requi	red by AHJ.	
Evaluato	Or (Print & Sign	)	Date:	



## FIRE FIGHTER II JPR: FFII-5C

STANDARD: 5.5.3									
NFPA 1001, 2019 Edition			<b>Task:</b> Prepare a pre-incident survey, given forms, necessary tools, and a assignment, so that all required occupancy information is recorded, items						
Prevention, Preparedness, and Maintenance			concern are noted, and accurate sketches or diagrams are prepared.						
PERFORMANCE OUTCOME:		The candidate shall demonstrate the ability to identify the components of fire suppression and detection systems; sketch the site, buildings, and special features; detect hazards and special considerations to include in the pre-incident sketch; and complete all departmental forms.							
		Safety: A safety violation is grounds for automatic failure. All proctors present shall review the safety violation.							
EQUIPMENT REQUIRED: Drawing pad, pencil, department forms, and appropriate attire for completing surveys.									
COND	ITIONS: Give	en a building, the ca	ndidate shall demonstrate the ability to:						
No.			Task Steps	✓					
1.	Identify components of fire suppression and detection systems if applicable.								
2.	Accurately sketches or diagrams building or site as well as special features.								
3.	Detect and record hazards and special considerations.								
4.	Complete all department pre-incident survey forms.								
E1 (			Data						
Evaluator (Print & Sign)			Date:						



### FIRE FIGHTER II JPR: FFII-5D

STANDARD: 5.5.4			Task: Maintain power plants, power tools, and lighting equipment, given t						
NFPA 1001, 2019 Edition			and manufacturers' instructions, so that equipment is clean and maintained according to manufacturer and departmental guidelines, maintenance is	ained					
Prevention, Preparedness, and Maintenance			recorded, and equipment is placed in a ready state or reported otherwise.						
PERFORMANCE OUTCOME:		The candidate shall demonstrate the ability to select correct tools; follow guidelines; complete recording and reporting procedures; and operate power plants, power tools, and lighting equipment.							
		Safety: A safety violation is grounds for automatic failure. All proctors present shall review the safety violation.							
	<b>EQUIPMENT REQUIRED:</b> Personal protective equipment, power plants, power tools, lighting equipment, appropriate tools, and manufacturer's instructions or department standard operating procedures.								
COND	ITIONS: The	candidate shall dem	nonstrate the ability to:						
No.			Task Steps	✓					
1.	Operate power plants, power tools, and lighting equipment.								
2.	Clean and maintain equipment according to manufacturer's or departmental guidelines.								
3.	Document required maintenance and inspection.								
4.	Place equipment in or out of service as applicable.								
Evaluator (Print & Sign)			Date:						



#### FIRE FIGHTER II JPR: FFII-5E

STANDARD: 5.5.5					
NFPA 1001, 2019 Edition			<b>Task:</b> Perform an annual service test on fire hose, given a pump, a markidevice, pressure gauges, a timer, record sheets, and related equipment, so procedures are followed, the condition of the hose is evaluated, any damage of the condition of the hose is evaluated.	, so that	
Prevention, Preparedness, and Maintenance			hose is removed from service, and the results are recorded.		
PERFORMANCE OUTCOME: Safe		The candidate shat to record results.	candidate shall demonstrate the ability to operate hose testing equipment, nozzles and cord results.		
		Safety: A safety violation is grounds for automatic failure. All proctors present shall review the safety violation.			
-	PMENT REQ equipment.	<b>QUIRED:</b> Pump, Mar	rking device, Pressure gauges, Timer, Record sheets, copy of NFPA 196	2, and	
COND	ITIONS: Giv	ven a fire station bay	or large area for testing hose, the candidate shall demonstrate the ability	to:	
			Indicate the method of testing:		
		Apparatus Pump	<b>✓</b> Hose Testing Machine		
No.	Task Steps		Task Steps	✓	
1.	Determine	Determine the area used for the test is safe.			
2.	Follow gui	Follow guidelines for the inspection and testing of fire hose as stated in NFPA 1962 and/or the AHJ.			
3.	Identify and remove any damaged section of hose from service per AHJ guidelines.				
4.	Record results for each section of hose.				
Evaluator (Print & Sign)			Date:		